

Powerplant 2020 TEST GUIDE

5 FREE ONLINE PRACTICE TESTS ACTIVATION CODE INCLUDED Study & Prepare

Pass your test and know what is essential to become a safe, competent AMT—from the most trusted source in aviation training

Powerplant 2020 TEST GUIDE

Study & Prepare

Pass your test and know what is essential to become a safe, competent AMT—from the most trusted source in aviation training

READER TIP

The FAA Knowledge Exam Questions can change throughout the year. Stay current with test changes; sign up for ASA's free email update service at **asa2fly.com/testupdate**



Powerplant Test Guide 2020 Edition

Aviation Supplies & Academics, Inc. 7005 132nd Place SE Newcastle, Washington 98059-3153 425.235.1500 I asa2fly.com

© 2019 Aviation Supplies & Academics, Inc.

All rights reserved. No part of the explanations to the FAA questions may be reproduced in any manner whatsoever without written permission of the publisher.

FAA questions herein are from United States government sources and contain current information as of: June 2019

None of the material in this publication supersedes any documents, procedures or regulations issued by the Federal Aviation Administration.

ASA assumes no responsibility for any errors or omissions. Neither is any liability assumed for damages resulting from the use of the information contained herein.

Cover photo: Everett Collection Historical/Alamy Stock Photo/Everett Collection

ASA-AMP-20-PD

PDF eBook ISBN 978-1-61954-795-7 Print Book ISBN 978-1-61954-794-0

Stay informed of aviation industry happenings

Website asa2fly.com

Updates asa2fly.com/testupdate Twitter twitter.com/asa2fly Facebook facebook.com/asa2fly Blog learntoflyblog.com

Contents

Updates and Practice Tests	v
Preface	vii
Instructions	ix
Learning Statement Codes	xv
Knowledge Exam References	xix
Powerplant Test Questions, Explanations, Answers and References	1
Reciprocating Engines	
Turbine Engines	
Engine Inspection	36
Engine Instrument Systems	41
Engine Fire Protection Systems	49
Engine Electrical Systems	54
Lubrication Systems	65
Ignition and Starting Systems	77
Fuel Metering Systems	97
Engine Fuel Systems	111
Induction and Engine Airflow Systems	116
Engine Cooling Systems	
Engine Exhaust and Reverser Systems	126
Propellers	
Auxiliary Power Units	146
Powerplant Oral & Practical Study Guide	
The Oral and Practical Tests	
Reciprocating Engines	
Turbine Engines	
Engine Inspection	
Engine Instrument Systems	
Engine Fire Protection Systems	
Engine Electrical Systems	
Lubrication Systems	
Ignition and Starting Systems	
Fuel Metering Systems	
Engine Fuel Systems.	
Induction and Engine Airflow Systems	
Engine Cooling Systems Engine Exhaust and Reverser Systems	
•	
Propellers	
Turbine Powered Auxiliary Power Unit	184

Updates and Practice Tests

Free Test Updates for the One-Year Life Cycle of the Book

The FAA rolls out new tests as needed throughout the year. The FAA exams are "closed tests" which means the exact database of questions is not available to the public. ASA combines more than 60 years of experience with expertise in airman training and certification tests to prepare the most effective test preparation materials available in the industry.

You can feel confident you will be prepared for your FAA Knowledge Exam by using the ASA Test Guides. ASA publishes test books each June and keeps abreast of changes to the tests. These changes are then posted on the ASA website as a Test Update.

Visit the ASA website before taking your test to be certain you have the most current information. While there, sign up for ASA's free email Update service. We will then send you an email notification if there is a change to the test you are preparing for so you can review the Update for revised and/or new test information.

www.asa2fly.com/testupdate

We invite your feedback. After you take your official FAA exam, let us know how you did. Were you prepared? Did the ASA products meet your needs and exceed your expectations? We want to continue to improve these products to ensure applicants are prepared, and become safe aviators. Send feedback to: cfi@asa2fly.com

www.prepware.com

See inside front cover for FREE account!

Helping you practice for written exams.

As the experts in FAA Knowledge Exam preparation, we want you to have the confidence needed before heading to the testing center, and help eliminate the hassle and expense of retaking exams.

- > Realistic Test Simulation Test questions and time allowed replicate the official FAA exam
- > Performance Graphs Review how you did, track vour performance and review explanations for the questions you missed
- > Gain Confidence Go into your exam fully prepared after practicing up to 5 simulated tests
- > Succeed Pass your exam, achieve your goals, and set new ones



Remote Pilot • Sport Pilot • Private Pilot • Instrument Rating • Commercial Pilot • Flight Instructor • Ground Instructor $Fundamentals \ of \ Instructing \cdot Flight \ Engineer \cdot Airline \ Transport \ Pilot \cdot AMT \ General \cdot Airframe \cdot Powerplant$

Practice tests are also available as an app! www.asa2fly.com/apps

Preface

Welcome to ASA's Test Guide Series, based on the original "Fast-Track" series written by Dale Crane. ASA's test books have been helping Aviation Maintenance Technicians (AMTs) prepare for the FAA Knowledge Exams for more than 60 years with great success. We are confident with the proper use of this book, you will score very well on your FAA Knowledge Exam.

The ASA "Fast-Track" Test Guide has proven to be the most effective way to study for an FAA A&P Knowledge Test. This method turns a multiple-choice examination into a study aid, helping you learn the material in the shortest possible time and learn it in a way that you retain it.

The FAA exams are "closed tests" which means the exact database of questions is not available to the public. The question and answer choices in this book are based on our extensive history and experience with the AMT testing process. You might see similar although not exactly the same questions on your official FAA exam. Answer stems may be rearranged from the A, B, C order you see in this book. Therefore, be careful to fully understand the intent of each question and corresponding answer while studying, rather than memorize the A, B, C answer. You may be asked a question that has unfamiliar wording; studying and understanding the information in this book and the associated references will give you the tools to answer all types of questions with confidence.

Begin your studies with a classroom or home-study ground school course, which will involve reading a comprehensive AMT textbook. Conclude your studies with this Test Guide. Read the question, select your choice for the correct answer, then read the explanation. At the bottom of the page you will find the correct answer, along with the Learning Statement Code and reference from which the answer was derived. Use these references if you need further study of a subject. Upon completion of your studies, take practice tests at www.prepware.com (see inside front cover for your free account).

It is important to answer every question assigned on your FAA Knowledge Test. If in their ongoing review, the FAA test authors decide a question has no correct answer, is no longer applicable, or is otherwise defective, your answer will be marked correct no matter which one you choose. However, you will not be given the automatic credit unless you have marked an answer. Unlike some other exams you may have taken, there is no penalty for "guessing" in this instance.

The ASA Test Guides include, as an important extra feature, typical oral test questions and typical practical projects. These will give you an idea of the questions you will be asked orally, and the projects you will be assigned to demonstrate your skills and reasoning.

If your study leads you to question an answer choice, we recommend you seek the assistance of a local instructor. We welcome your questions, recommendations or concerns — send them to:

Aviation Supplies & Academics, Inc.

7005 132nd Place SE Newcastle, WA 98059-3153 Voice: 425.235.1500

Fax: 425.235.0128 Email: cfi@asa2fly.com Website: www.asa2fly.com

The FAA appreciates testing experience feedback. You can contact the branch responsible for the FAA Knowledge Exams at the following address:

Federal Aviation Administration

AFS-630, Airman Testing Standards Branch PO Box 25082

Oklahoma City, OK 73125

Email: afs630comments@faa.gov

Quick-Reference FAA Exam Information

Test Code	Test Name	Number of Questions	Min. Age	Allotted Time (hrs)	Passing Score
AMA	Aviation Mechanic — Airframe	100	N/A	2.0	70
AMG	Aviation Mechanic — General	60	N/A	2.0	70
AMP	Aviation Mechanic — Powerplant	100	N/A	2.0	70

Explanation of Requirements, Authorization and Retesting Acceptable Authorization for All Aviation Mechanic Tests

- 1. Original Federal Aviation Administration (FAA) Form 8610-2, Airman Certificate and/or Rating Application.
- 2. Graduates of a Part 147 school, officially affiliated with a testing center, may take the knowledge test upon presenting an appropriate graduation certificate or certificate of completion to the affiliated testing center. A graduate's name must be on the certified list received from the Part 147 school prior to administering the appropriate test(s).
- 3. Failed, passing or expired Airman Knowledge Test Report, provided the applicant still has the original test report in his/her possession. (See Retesting explanation.)

Retesting for AMA, AMG, and AMP

Retests do not require a 30-day waiting period if the applicant presents a signed statement from an airman holding the certificate and rating sought by the applicant. This statement must certify that the airman has given the applicant additional instruction in each of the subjects failed, and that the airman considers the applicant ready for retesting. A 30-day waiting period is required for retesting if the applicant presents a failed airman knowledge test report, but no authorized instructor endorsement.

Applicants taking retests *after failure* are required to submit the applicable test report indicating failure to the testing center prior to retesting. The original failed test report shall be retained by the proctor and attached to the applicable sign-in/out log. The latest test taken will reflect the official score.

Applicants retesting *in an attempt to achieve a higher passing score* may retake the same test for a better grade after 30 days. The latest test taken will reflect the official score. Applicants are required to submit the *original* applicable test report indicating previous passing score to the testing center prior to testing. Testing center personnel must collect and destroy this report prior to issuing the new test report.

Note: The testing centers require a wait period of 24 hours before any applicant may retest.

Learning Statement Codes

The expression "learning statement," as used in FAA airman testing, refers to measurable statements about the knowledge a student should be able to demonstrate following a certain segment of training. In order that each learning statement may be read and understood in context as a complete sentence, precede each statement with the words: "Upon the successful completion of training the student should be able to…"—complete the phrase with the subject indicated by the learning statement code (LSC) given in your knowledge test results.

When you take the applicable airman knowledge test required for an airman pilot certificate or rating, you will receive an Airman Knowledge Test Report. The test report will list the learning statement codes for questions you have answered incorrectly. Match the codes given on your test report to the ones in the official FAA Learning Statement Codes (listed below). Your instructor is required to provide instruction on each of the areas of deficiency listed on your Airman Knowledge Test Report and to give you an endorsement for this instruction. The Airman Knowledge Test Report must be presented to the examiner conducting your practical test. During the oral portion of the practical test, the examiner is required to evaluate the noted areas of deficiency.

FAA Learning Statement Codes are prefixed with a letter-identifier (for example, AMP031). For the purposes of reference within this ASA Test Guide, the letter prefix is omitted; therefore throughout this book, LSCs are referred to by their number-identifiers only, in parentheses.

The FAA appreciates testing experience feedback. You can contact the branch responsible for the FAA Knowledge Exams directly at:

Federal Aviation Administration AFS-630, Airman Testing Standards Branch PO Box 25082 Oklahoma City, OK 73125 Email: AFS630comments@faa.gov

LSC	Subject area
AMP001	Recall aircraft alternators — components/operating principles/characteristics
AMP002	Recall aircraft batteries — capacity/charging/types/storage/rating/precautions
AMP003	Recall aircraft carburetor — icing/anti-icing
AMP004	Recall aircraft component markings
AMP005	Recall aircraft cooling system — components/operating principles/characteristics
AMP006	Recall aircraft electrical system — install/inspect/repair/service
AMP007	Recall aircraft engine — inspections/cleaning
AMP008	Recall aircraft engines — components/operating principles/characteristics
AMP009	Recall aircraft engines — indicating system
AMP010	Recall aircraft fire classifications
AMP011	Recall aircraft hydraulic systems — components/operating principles/characteristics
AMP012	Recall aircraft instruments — types/components/operating principles/characteristics/markings
AMP013	Recall airflow systems — Bellmouth compressor inlet
AMP014	Recall airframe — inspections
AMP015	Recall altitude compensator/aneroid valve

Continued

LSC	Subject area
AMP016	Recall anti-icing/deicing — methods/systems
AMP017	Recall Auxiliary Power Units — components/operating principles/characteristics
AMP018	Recall Auxiliary Power Units — install/inspect/repair/service
AMP019	Recall axial flow compressor — components/operating principles/characteristics
AMP020	Recall basic physics — matter/energy/gas
AMP021	Recall carburetor — effects of carburetor heat/heat control
AMP022	Recall carburetors — components/operating principles/characteristics
AMP023	Recall carburetors — install/inspect/repair/service
AMP024	Recall data — approved
AMP025	Recall DC electric motors — components/operating principles/characteristics
AMP026	Recall electrical system — components/operating principles/characteristics
AMP027	Recall engine cooling system — components/operating principles/characteristics
AMP028	Recall engine cooling system — install/inspect/repair/service
AMP029	Recall engine lubricating oils — function/grades/viscosity/types
AMP030	Recall engine lubricating system — components/operating principles/characteristics
AMP031	Recall engine lubricating system — install/inspect/repair/service
AMP032	Recall engine operations — thrust/thrust reverser
AMP033	Recall engine pressure ratio — EPR
AMP034	lem:lem:lem:lem:lem:lem:lem:lem:lem:lem:
AMP035	Recall fire detection systems — install/inspect/repair/service
AMP036	Recall fire extinguishing systems — components/operating principles/characteristics
AMP037	Recall float type carburetor — components/operating principles/characteristics
AMP038	Recall float type carburetor — install/inspect/repair/service
AMP039	Recall fuel — types/characteristics/contamination/fueling/defueling/dumping
AMP040	Recall fuel/oil — anti-icing/deicing
AMP041	Recall fuel system — components/operating principles/characteristics
AMP042	Recall fuel system — install/troubleshoot/service/repair
AMP043	Recall fuel system — types
AMP044	Recall generator system — components/operating principles/characteristics
AMP045	Recall information on an Airworthiness Directive
AMP046	Recall magneto — components/operating principles/characteristics
AMP047	Recall magneto — install/inspect/repair/service
AMP048	Recall maintenance publications — service/parts/repair
AMP049	Recall piston assembly — components/operating principles/characteristics
AMP050	Recall powerplant design — structures/components
AMP051	Recall pressure type carburetor — components/operating principles/characteristics
AMP052	Recall propeller system — install/inspect/repair/service
AMP053	Recall propeller system — types/ components/operating principles/characteristics
AMP054	Recall radial engine — components/operating principles/characteristics
AMP055	Recall radial engine — install/inspect/repair/service
AMP056	Recall reciprocating engine — components/operating principles/characteristics
AMP057	Recall reciprocating engine — install/inspect/repair/service

LSC	Subject area
AMP058	Recall regulations — maintenance reports/records/entries
AMP059	Recall regulations — privileges/limitations of maintenance certificates/licenses
AMP060	Recall regulations — privileges of approved maintenance organizations
AMP061	Recall rotor system — components/operating principles/characteristics
AMP062	Recall sea level — standard temperature/pressure
AMP063	Recall starter/ignition system — components/operating principles/characteristics
AMP064	Recall starter/ignition system — install/inspect/repair/service
AMP065	Recall starter system — starting procedures
AMP066	Recall thermocouples — components/operating principles/characteristics
AMP067	Recall thermocouples — install/inspect/repair/service
AMP068	Recall turbine engines — components/operational characteristics/associated instruments
AMP069	Recall turbine engines — install/inspect/repair/service/hazards
AMP070	Recall turbocharger system — components/operating principles/characteristics
AMP071	Recall turbojet — components/operating principles/characteristics
AMP072	Recall type certificate data sheet (TCDS)/supplemental type certificate (STC)
AMP073	Recall welding types/techniques/equipment

Knowledge Exam References

The FAA references the following documents to write the FAA Knowledge Exam questions. You should be familiar with all of these as part of your classroom studies, which you should complete before starting test preparation:

FAA-H-8083-30 General Handbook (FAA)
FAA-H-8083-31, Vol. 1 & 2 Airframe Handbook (FAA)
FAA-H-8083-32, Vol. 1 & 2 Powerplant Handbook (FAA)
FAA-H-8083-3 Airplane Flying Handbook (FAA)

FAA-G-8082-3 Aviation Maintenance Technician Test Guide (FAA)

FAA-G-8082-11 Inspection Authorization Test Guide (FAA)

14 CFR Parts 1, 3, 21, 23, 39, 43, 45, 47, 65, 91, 147

Advisory Circulars (AC) 21-12, 23-21, 23.1309-1, 43.9-1, 43.13-1

Additional resources helpful for AMT studies:

AMT-G Aviation Maintenance Technician Series General (ASA)

AMT-STRUC Aviation Maintenance Technician Series Airframe, Volume 1: Structures (ASA)

AMT-SYS Aviation Maintenance Technician Series Airframe, Volume 2: Systems (ASA)

AMT-P Aviation Maintenance Technician Series Powerplant (ASA)

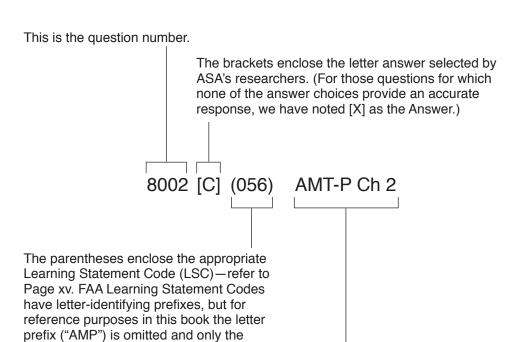
DAT Dictionary of Aeronautical Terms (ASA)
AIM Aeronautical Information Manual (FAA)

Powerplant Test Questions, Explanations, Answers and References

number-identifying portion of the code is

shown in parentheses.

Answers are printed at the bottom of the page, with other coded items as explained below:



The reference following the Learning Statement Code is the source from which the answer was derived. The meanings of these abbreviations are found on Page xix. The number following the abbreviations is the specific chapter within that source to study for more information about the derived answer.

Reciprocating Engines

8001. Which statement is true regarding bearings used in high-powered reciprocating aircraft engines?

- A— The outer race of a single-row, self-aligning ball bearing will always have a radius equal to the radius of the balls.
- B— There is less rolling friction when ball bearings are used than when roller bearings are employed.
- C—Crankshaft bearings are generally of the ball-type due to their ability to withstand extreme loads without overheating.

The smaller contact area of a ball bearing causes it to produce less rolling friction than a roller bearing.

Ball bearings are used in high-powered reciprocating engines, where keeping friction to a minimum is important.

Ball bearings can be designed and installed in such a way that they reduce friction in axial loads as well as in radial loads.

8002. A condition that can occur in radial engines but is unlikely to occur in horizontally opposed engines is

A - oil-fouled spark plug.

B— valve overlap.

C-hydraulic lock.

Radial and inverted engines have some cylinders below the crankcase, and when the engine is idle, oil will leak from the crankcase, past the piston rings, and fill the combustion chamber. This condition is called a hydraulic lock.

If this oil is not removed before the engine is started, the piston will move against the noncompressible oil and cause serious damage.

8003. Which condition would be the least likely to be caused by failed or failing engine bearings?

A - Excessive oil consumption.

B— High oil temperatures.

C-Low oil temperatures.

All of the alternatives except low oil temperature would likely be caused by failed or failing engine bearings in a reciprocating engine.

Low oil temperature would be the least likely of these alternatives.

8004. What is the principal advantage of using propeller reduction gears?

- A— To enable the propeller RPM to be increased without an accompanying increase in engine RPM.
- B— To enable the engine RPM to be increased with an accompanying increase in power and allow the propeller to remain at a lower, more efficient RPM.
- C—To enable the engine RPM to be increased with an accompanying increase in propeller RPM.

The horsepower produced by a reciprocating engine is determined by its RPM. The higher the RPM, the greater the power. But the efficiency of a propeller decreases as the blade tip speed approaches the speed of sound.

In order to get the best of both conditions, many of the more powerful aircraft engines drive the propeller through a set of reduction gears.

Reduction gears allow the engine to turn fast enough to develop the required power. At the same time, the propeller tip speed is kept low enough that the tips do not approach the speed of sound.

8005. Which of the following will decrease volumetric efficiency in a reciprocating engine?

- 1. Full throttle operation.
- 2. Low cylinder head temperatures.
- 3. Improper valve timing.
- 4. Sharp bends in the induction system.
- 5. High carburetor air temperatures.

A - 2, 4, and 5.

B-1, 2, 3, and 4.

C-3, 4, and 5.

The volumetric efficiency of a reciprocating engine is the ratio of the weight of the fuel-air charge taken into the cylinder, to the weight of a charge that would completely fill the entire volume of the cylinder at the same pressure.

Anything that decreases the weight of the air entering the cylinder decreases the volumetric efficiency. Improper valve timing, sharp bends in the induction system, and high carburetor air temperature will all decrease the volumetric efficiency.

Questions, Explanations, Answers & References

8006. Which of the following is a characteristic of a thrust bearing used in most radial engines?

A - Tapered roller.

B- Double-row ball.

C-Deep-groove ball.

Deep-groove ball bearings are used as the thrust bearing in most radial engines. This type of bearing is the best of those listed for reducing friction while carrying both thrust and radial loads.

8007. Which bearing is least likely to be a roller or ball bearing?

A - Rocker arm bearing (overhead valve engine).

B— Master rod bearing (radial engine).

C—Crankshaft main bearing (radial engine).

The master rod bearing in a radial engine is always a plain bearing.

Rocker arm bearings may be either ball, roller, or plain type and the crankshaft main bearings for radial engines are usually ball bearings.

8008. The operating temperature valve clearance of a radial engine as compared to cold valve clearance is

A – greater.

B-less.

C-the same.

When a radial engine is operating, the cast aluminum alloy cylinder head expands far more than the steel push rod. As the cylinder head expands, the rocker arm moves away from the cam ring and the hot, or running, valve clearance becomes much greater than the cold clearance.

8009. A nine-cylinder engine with a bore of 5.5 inches and a stroke of 6 inches will have a total piston displacement of

A-740 cubic inches.

B-1,425 cubic inches.

C-1,283 cubic inches.

The piston displacement of a reciprocating engine is the total volume swept by the pistons in one revolution of the crankshaft.

Find the piston displacement of one cylinder by multiplying the area of the piston in square inches by the stroke, which is measured in inches.

The total piston displacement is the volume of one cylinder, measured in cubic inches, multiplied by the number of cylinders.

 $Area = 0.7854 \times bore^2$

 $= 0.7854 \times 30.25$

= 23.75 square inches

Volume = piston area × stroke

 $= 23.75 \times 6$

= 142.55 cubic inches

Piston displacement = volume × number of cylinders

 $= 142.55 \times 9$

= 1,282.95 cubic inches

8010. The five events of a four-stroke cycle engine in the order of their occurrence are

A— intake, ignition, compression, power, and exhaust.

B—intake, compression, power, ignition, and exhaust.

C—intake, compression, ignition, power, and exhaust.

The five events that take place in a reciprocating engine during each cycle of its operation are:

Intake—The fuel-air mixture is taken into the cylinder. Compression—The fuel-air mixture is compressed as the piston moves upward (outward) in the cylinder.

Ignition—As the piston nears the top of its stroke, an electrical spark ignites the mixture so it burns and releases its energy.

Power—As the fuel-air mixture burns, it forces the piston downward. This movement of the piston rotates the crankshaft and performs useful work.

Exhaust—After the piston has reached the bottom of its stroke and done the most of its useful work, the piston pushes upward, forcing the burned gases out of the cylinder.

 $\bf 8011.$ The primary concern in establishing the firing order for an opposed engine is to

A— provide for balance and eliminate vibration to the greatest extent possible.

B— keep power impulses on adjacent cylinders as far apart as possible in order to obtain the greatest mechanical efficiency.

C— keep the power impulses on adjacent cylinders as close as possible in order to obtain the greatest mechanical efficiency.

The firing order of an opposed engine is designed to provide for balance and to eliminate vibration as much as possible.

8012. If fuel/air ratio is proper and ignition timing is correct, the combustion process should be completed

- A 20 to 30° before top center at the end of the compression stroke.
- B— when the exhaust valve opens at the end of the power stroke.
- C—just after top center at the beginning of the power stroke.

The ignition of the fuel-air mixture in the cylinder of a reciprocating engine is timed so it occurs when the piston is about 20 to 30 degrees of crankshaft rotation before reaching top center on the compression stroke.

If the mixture ratio and ignition timing are both correct, the fuel-air mixture will be all burned shortly after the piston passes over top center. The expanding gases caused by absorbing heat from the burning mixture will exert the maximum amount of push on the descending piston during the power stroke.

8013. Grinding the valves of a reciprocating engine to a feather edge is likely to result in

A - normal operation and long life.

B— excessive valve clearance.

C-preignition and burned valves.

If a valve is ground with a feather edge (a thin edge) the heat in the cylinder will cause the thin area to glow red hot and this will ignite the fuel-air mixture before the correct time for ignition. This will result in preignition and burned valves.

8014. Which statement is correct regarding engine crankshafts?

- A Moveable counterweights serve to reduce the dynamic vibrations in an aircraft reciprocating engine.
- B Moveable counterweights serve to reduce the torsional vibrations in an aircraft reciprocating engine.
- C Moveable counterweights are designed to resonate at the natural frequency of the crankshaft.

Torsional vibration caused by firing impulses of the engine are minimized by the installation of moveable counterweights suspended from certain crank cheeks. These moveable counterweights, called dynamic dampers, rock back and forth and act as pendulums, changing the resonant frequency of the rotating elements, thus reducing the torsional vibration.

8015. On which strokes are both valves on a four-stroke cycle reciprocating aircraft engine open?

- A Power and exhaust.
- B— Intake and compression.
- C-Exhaust and intake.

Both the intake and exhaust valve are open at the same time only during the period of valve overlap.

Valve overlap occurs at the end of the exhaust stroke and the beginning of the intake stroke. The intake valve opens a few degrees of crankshaft rotation before the piston reaches the top of the exhaust stroke. The exhaust valve remains open until the piston has moved down a few degrees of crankshaft rotation on the intake stroke.

8016. Which type of bearings are generally used for connecting rods and cam shafts?

A-Plain.

B-Roller.

C-Ball.

Master rods used in radial engines have plain bearings in both their big end that fits around the throw of the crankshaft and the small end that fits around the wrist pin in the piston.

8017. The actual power delivered to the propeller of an aircraft engine is called

A—friction horsepower.

B— brake horsepower.

C-indicated horsepower.

The actual horsepower delivered to the propeller of an aircraft engine is called brake horsepower. This name is used because brake horsepower was originally measured with a prony brake loading the engine with mechanical friction.

Modern measurements of brake horsepower are made with a dynamometer which loads the engine with electrical or fluid-flow opposition.

Questions, Explanations, Answers & References

8018. Cam-ground pistons are installed in some aircraft engines to

- A—provide a better fit at operating temperatures.
- B— act as a compensating feature so that a compensated magneto is not required.
- C-equalize the wear on all pistons.

A cam-ground piston is one whose diameter is a few thousandths of an inch greater in a plane perpendicular to the wrist pin boss than it is parallel to the boss.

When the piston reaches its operating temperature, the large mass of metal in the piston pin boss expands enough that the piston becomes round.

Since the piston is round at its operating temperature, it provides a better seal than it would if it were round while cold and expanded to an out-of-round condition when hot.

8019. Using the following information, determine how many degrees the crankshaft will rotate with both the intake and exhaust valves seated.

Intake opens 15° BTDC. Exhaust opens 70° BBDC. Intake closes 45° ABDC. Exhaust closes 10° ATDC.

A-290°.

B-245°.

 $C - 25^{\circ}$.

The intake valve closes 45° of crankshaft rotation after the piston passes bottom dead center, moving upward on the compression stroke.

Both valves are closed at this point, and they both remain closed until the piston passes over top center and comes down to 70° before bottom dead center on the power stroke. At this time the exhaust valve opens.

Both valves are on their seats for $45^{\circ} + 180^{\circ} + 20^{\circ}$, or 245° .

- **8020.** Some aircraft engine manufacturers equip their product with choked or taper-ground cylinders in order to
- A— provide a straight cylinder bore at operating temperatures.
- B— flex the rings slightly during operation and reduce the possibility of the rings sticking in the grooves.
- C—increase the compression pressure for starting purposes.

Some aircraft engine cylinders are ground with the diameter at the top of the barrel, where it screws into the head, slightly smaller than the diameter in the center of the barrel. This is called choke grinding.

The large mass of the cylinder head expands more when heated than the smaller mass of the cylinder bar-

rel, so the diameter of a choke-ground cylinder becomes uniform when the engine is at its operating temperature.

8021. An aircraft reciprocating engine using hydraulic valve lifters is observed to have no clearance in its valve-operating mechanism after the minimum inlet oil and cylinder head temperatures for takeoff have been reached. When can this condition be expected?

- A— During normal operation.
- B- When the lifters become deflated.
- C—As a result of carbon and sludge becoming trapped in the lifter and restricting its motion.

There is no clearance in the valve-operating mechanism when an engine equipped with hydraulic valve lifters is operating normally and the minimum oil and cylinder-head temperatures for takeoff have been reached.

Hydraulic valve lifters are used because they remove all of the clearance between the rocker arm and the tip of the valve stem.

By keeping all of this clearance removed, the valves operate with less noise and less wear.

8022. What tool is generally used to measure the crankshaft rotation in degrees?

- A— Dial indicator.
- B—Timing disk.
- C-Prop Protractor.

A top dead center indicator is used to show when the piston in cylinder number one is on top dead center.

A timing disk is clamped to the propeller shaft and positioned so the pointer, which is held straight up by a weight on one end, points to zero degrees.

As the crankshaft is rotated, the pointer indicates on the scale of the timing disk the number of degrees the crankshaft has rotated.

8023. If an engine with a stroke of 6 inches is operated at 2,000 RPM, the piston movement within the cylinder will be

- A— at maximum velocity around TDC.
- B—constant during the entire 360° of crankshaft travel.
- C-at maximum velocity 90° after TDC.

The piston in a reciprocating engine is not moving when it is at the top and bottom of its stroke.

As it leaves top dead center, it accelerates from zero velocity to a maximum velocity, which is reached when it is 90° beyond top dead center. It then decelerates to zero velocity at bottom dead center.

8024. If the intake valve is opened too early in the cycle of operation of a four-stroke cycle engine, it may result in

- A improper scavenging of exhaust gases.
- B- engine kickback.
- C-backfiring into the induction system.

The intake valve opens when the piston is moving upward at the end of the exhaust stroke. Opening at this point allows the low pressure caused by the inertia of the exiting exhaust gases to assist in starting the fuel-air mixture flowing into the cylinder.

If the intake valve opens too early, some of the burning exhaust gases could flow into the intake manifold and ignite the mixture. This would cause a backfire in the induction system.

8025. Some cylinder barrels are hardened by

- A nitriding.
- B—honing.
- C-quenching.

The walls of an aircraft-engine cylinder are subjected to a great deal of wear as the iron piston rings rub against them.

The walls of some cylinders are treated to increase their hardness and resistance to wear. There are two methods of hardening these surfaces: hard-chrome-plating and nitridina.

Nitriding is a process in which the surface of the steel cylinder wall is changed into a hard nitride by an infusion of nitrogen from the ammonia gas used in the nitriding heat treatment process.

8026. Which statement is correct regarding a four-stroke cycle aircraft engine?

- A— The intake valve closes on the compression stroke.
- B— The exhaust valve opens on the exhaust stroke.
- C—The intake valve closes on the intake stroke.

The intake valve in a four-stroke-cycle aircraft engine closes somewhere around 60° after bottom center on the compression stroke.

The exhaust valve opens about 70° before bottom center on the power stroke.

The intake valve opens about 20° before top center on the exhaust stroke.

The exhaust valve closes about 15° after top center on the intake stroke.

8027. On which part of the cylinder walls of a normally operating engine will the greatest amount of wear occur?

- A— Near the center of the cylinder where piston velocity is greatest.
- B— Near the top of the cylinder.
- C—Wear is normally evenly distributed.

In normal operation, an aircraft engine cylinder wears more at the top than in the center or at the bottom. This greater wear is caused by the heat of combustion decreasing the efficiency of the lubrication at the top of the cylinder.

8028. During overhaul, reciprocating engine exhaust valves are checked for stretch

- A— with a suitable inside spring caliper.
- B— with a contour or radius gauge.
- C-by placing the valve on a surface plate and measuring its length with a vernier height gauge.

One recommended way of checking exhaust valves for stretch is by measuring the diameter of the valve stem with a vernier outside micrometer caliper at a point specified by the engine manufacturer. If the valve has stretched, the stem diameter will be smaller than it should be.

Another way of determining if a valve has been stretched is by using a valve radius gauge to see if the radius between the valve stem and head is the same radius the valve had when it was manufactured.

8029. When is the fuel/air mixture ignited in a conventional reciprocating engine?

- A— When the piston has reached top dead center of the intake stroke.
- B— Shortly before the piston reaches the top of the compression stroke.
- C-When the piston reaches top dead center on the compression stroke.

Ignition occurs in a reciprocating engine somewhere around 30° of crankshaft rotation before the piston reaches top center on the compression stroke.

By timing the ignition to occur when the piston is in this position, the maximum pressure inside the cylinder is reached just after the piston passes over top center and starts down on the power stroke.

Questions, Explanations, Answers & References

8030. Ignition occurs at 28° BTDC on a certain four-stroke cycle engine, and the intake valve opens at 15° BTDC. How many degrees of crankshaft travel after ignition does the intake valve open? (Consider one cylinder only.)

A – 707°.

B-373°.

 $C - 347^{\circ}$.

The crankshaft rotates 28° on the compression stroke after the ignition occurs.

The crankshaft rotates 180° on the power stroke.

The crankshaft rotates 165° on the exhaust stroke before the intake valve opens.

The total crankshaft rotation between the time ignition occurs and the time the intake valve opens is:

$$28^{\circ} + 180^{\circ} + 165^{\circ} = 373^{\circ}$$
.

8031. What is the purpose of the safety circlet installed on some valve stems?

- A— To hold the valve guide in position.
- B— To hold the valve spring retaining washer in position.
- C—To prevent valves from falling into the combustion chamber.

Some aircraft-engine poppet valves have a groove cut in their stem that is fitted with a safety circlet, a small snap ring that grips the valve stem in this groove.

If the tip of the valve stem should ever break off in operation, this safety circlet will contact the top of the valve guide and prevent the valve from dropping into the cylinder.

8032. Valve overlap is defined as the number of degrees of crankshaft travel

- A during which both valves are off their seats.
- B— between the closing of the intake valve and the opening of the exhaust valve.
- C-during which both valves are on their seats.

Valve overlap is the number of degrees of crankshaft rotation that both the intake and exhaust valves are off their seat at the end of the exhaust stroke and the beginning of the intake stroke.

Valve overlap allows a greater charge of fuel-air mixture to be inducted into the cylinder.

8033. The valve clearance of an engine using hydraulic lifters, when the lifters are completely flat, or empty, should not exceed

A-0.00 inch.

B— a specified amount above zero.

C-a specified amount below zero.

Hydraulic valve lifters are used to keep all of the clearance out of the valve system when the engine is operating and the lifters are pumped up.

When the lifters are completely flat, there will be clearance in the system of a specified amount above zero.

8034. If the exhaust valve of a four-stroke cycle engine is closed and the intake valve is just closed, the piston is on the

A— intake stroke.

B—power stroke.

C-compression stroke.

The intake valve closes when the piston is moving upward on the compression stroke. At this time, the exhaust valve is already closed.

8035. How many of the following are factors in establishing the maximum compression ratio limitations of an aircraft engine?

- 1. Detonation characteristics of the fuel used.
- 2. Design limitations of the engine.
- 3. Degree of supercharging.
- 4. Spark plug reach.

A— Four.

B-Two.

C-Three.

The maximum compression ratio of an engine is limited by the ability of the engine to withstand detonation in its cylinders.

Of the alternatives given with this question, three of them are factors affecting the engine's ability to withstand detonation.

The detonation characteristics of the fuel used is a limiting factor. Fuels having a low critical pressure and temperature must not be used with high compression engines.

The design limitations of the engine are important, because engines that are not designed strong enough to withstand high cylinder pressures, must not have a high compression ratio.


The degree of supercharging is extremely important, because the cylinder pressures are a function of both the initial pressure in the cylinder (the pressure caused by the supercharger) and the compression ratio.

The only alternative that does not limit the compression ratio is the spark plug reach.

Powerplant Oral & Practical Study Guide

The Oral and Practical Tests	. 150
Reciprocating Engines	. 152
Turbine Engines	. 154
Engine Inspection	. 156
Engine Instrument Systems	
Engine Fire Protection Systems	. 160
Engine Electrical Systems	
ubrication Systems	. 164
gnition and Starting Systems	. 166
Fuel Metering Systems	. 170
Engine Fuel Systems	. 174
nduction and Engine Airflow Systems	
Engine Cooling Systems	. 178
Engine Exhaust and Reverser Systems	
Propellers	. 182
Furbine Powered Auxiliary Power Unit	. 184

For more Oral & Practical projects and sample questions, covering General, Airframe, and Powerplant!



AMT Oral & Practical Exam Guide

This comprehensive guide will prepare you for the general, airframe, and powerplant exams with additional information on the certification process, typical projects and required skill levels, practical knowledge requirements in a question and answer format, and reference materials for further study.

Available at www.asa2fly.com and at your local aviation retailer (order number ASA-OEG-AMT).

Reciprocating Engines

Study Materials

Aviation Maintenance	Technician	Series Powerplant textbo	ok	ASA	Chapter 1
Aviation Maintenance	Technician	Powerplant Handbook FA	A-H-8083-32 Vol.	1 FAA	Chapter 1

Typical Oral Questions

1. What is the main advantage of a horizontally opposed engine over a radial engine for powering modern aircraft?

The horizontally opposed engine has a much smaller frontal area and is easier to streamline than a radial engine.

- How many throws are there in the crankshaft of a six-cylinder horizontally opposed engine? Six.
- 3. What kind of connecting rod arrangement is used in a radial engine?

A master rod connects the single throw of the crankshaft with a piston. All of the other pistons are connected to the master rod with link rods.

- 4. Of what material are most piston rings made? *Gray cast iron.*
- 5. What is the reason for using hydraulic valve lifters in an aircraft engine?

Hydraulic valve lifters keep all of the clearance out of the valve operating mechanism. This decreases the wear of the valve train components.

- 6. At what speed does the camshaft turn, relative to the crankshaft speed in a horizontally opposed engine? The camshaft turns at one half of the crankshaft speed.
- 7. What kind of main bearings are used in a horizontally opposed engine?

Steel-backed, lead-alloy bearing inserts.

- 8. On what stroke is the piston of a reciprocating engine when the intake valve begins to open?

 On the exhaust stroke.
- On what stroke is the piston of a reciprocating engine when the exhaust valve begins to open?
 On the power stroke.

10. Why are both the hot and cold valve clearances given for most radial engines?

The hot clearance is given for valve timing purposes. The timing is adjusted with the valves in cylinder number one, set with the hot clearance. When the timing is set, all of the valves are adjusted to their cold clearance.

11. What is meant by a cam-ground piston?

A piston that is not perfectly round. Its dimension parallel with the wrist pin is several thousandths of an inch less than its dimension perpendicular to the wrist pin. When the piston reaches operating temperature, the metal in the piston pin boss expands enough that the piston becomes perfectly round.

12. Where is the piston in a reciprocating engine when the ignition spark occurs?

About 30 degrees of crankshaft rotation before the piston reaches top center on the compression stroke.

13. What is meant by a full-floating wrist pin?

A wrist pin that is not clamped in either the piston or the connecting rod. Full-floating wrist pins are kept from scoring the cylinder walls by soft metal plugs in their ends.

14. Why do most aircraft reciprocating engines use more than one spring on each valve?

By using more than one spring and having the wire diameter and pitch of the springs different, valve float is minimized. The springs have different resonant frequencies, so at least one spring will always be exerting a force on the valve.

15. Would excessive valve clearance cause the valves to open early or late?

Excessive clearance will cause the valve to open late and close early.

16. What is the purpose of valve overlap in a reciprocating engine?

Valve overlap allows the inertia of the exhaust gases leaving the cylinder to help the fresh induction charge start flowing into the cylinder.

- 17. What type of piston rings are installed on the pistons of an aircraft reciprocating engine?
 - Compression rings, oil control rings, and oil wiper rings.
- 18. Why are some exhaust valves partially filled with metallic sodium?
 - The metallic sodium melts at engine operating temperature and sloshes back and forth inside the hollow valve. It picks up heat from the valve head and transfers it into the valve stem, so it can be transferred to the cylinder head through the valve guide.
- 19. What causes detonation in an aircraft engine?

 Excessive heat and pressure in the engine cylinder causes the fuel-air mixture to reach its critical pressure and temperature. Under these conditions, the mixture explodes rather than burns. This explosion is called detonation.
- 20. Why is a compression check important for determining the condition of an aircraft reciprocating engine?

 A compression check can determine the condition of the seal between the piston rings and the cylinder walls, and the seal between the intake and exhaust valves and their seats.
- 21. What is meant by the compression ratio of a reciprocating engine?
 - The ratio of the volume of the cylinder with the piston at the bottom of its stroke to the volume with the piston at the top of its stroke.

Typical Practical Projects

- 1. Correctly remove a cylinder and its piston from an engine specified by the examiner.
- 2. Examine the rings installed on a piston for the correct tension, end gap, and side clearance.
- 3. Dimensionally inspect an aircraft engine cylinder for bore diameter, out-of-round, and taper.
- 4. Inspect the valves from an aircraft engine cylinder for stretch and for their fit in the valve guides.

- 5. Inspect valve springs for their specified compression strength.
- Grind a valve seat in an engine cylinder, using the correct stones for grinding and for narrowing the seat.
- Reface an aircraft valve to the recommended angle, and check its fit and seal in the valve seat.
- 8. Explain to the examiner the correct way to adjust the oil pressure in an aircraft reciprocating engine.
- Using the correct measuring instruments, measure the diameter of journals of a crankshaft and determine whether or not they are within the tolerances allowed by the engine manufacturer.
- 10. Examine the bearings in a crankcase specified by the examiner, and determine their physical condition and whether or not they are within dimensional tolerance.
- 11. Examine a rocker arm of an aircraft engine by the magnetic particle inspection method.
- 12. Examine a cast aluminum or magnesium engine component by the dye penetrant inspection method.
- 13. Demonstrate to the examiner the correct way to start an aircraft reciprocating engine.
- 14. Demonstrate to the examiner the proper way to make an engine run-up check to determine the condition of the engine.
- 15. Identify the sludge plugs in the crankshaft of an aircraft engine, and explain their purpose.
- 16. Explain to the examiner the things that should be checked about engine shock mounts.
- 17. Perform a crankshaft runout inspection on an engine specified by the examiner.
- 18. Demonstrate to the examiner the correct way to find the top dead center position of the piston in the cylinder.

How do you like to study?

Preparation is an essential part of being a successful AMT. Our aviation test prep products have been helping aspiring aviators achieve their goals for 80 years. In print or on the go—**Test Prep wherever, whenever you want.**



Test Guide Books

Also available in eBook PDF format. Includes 5 FREE practice tests at Prepware.com



Test Guide Bundles

Includes Test Guide book, Prepware software, AND a 2-year subscription to Prepware.com, accessible from any internet-connected device.



Prepware Software

Compatible with PC or Mac. Includes a 2-year subscription to Prepware.com, accessible from any internet-connected device.



Prepware Apps

Supplement your study with Prepware apps for Apple, Android, and Windows devices.



Training Starts Here

Free app, free ebooks, free yourself...



The ASA Reader App Aviation's Premier eLearning Solution

With access to over 100 titles and the flexibility to accommodate ebooks from other publishers, the ASA Reader puts your aviation library in the palm of your hand. Download for FREE at the app store.



Tools of the trade.

Whether for personal study or as the basis of a training curriculum, ASA publications are the foundation of a strong education.



Textbooks

Continuing Dale Crane's original series, these are the most complete, up-to-date textbooks for A&P students and educators in hardcover, full-color format. Meets 14 CFR Part 147 curriculum requirements and covers all the material in FAA Knowledge Exams for AMTs.



AMT eKit

A comprehensive library of essential AMT training and reference materials for students and instructors. Convenient downloadable eBook library for use on a PC, Mac, tablet, or mobile device. Includes the AMT textbook series by Dale Crane, FAA Handbook series, FAR-AMT, and AC43.13 eBooks.



Reference Resources

ASA's references provide mechanics with the essentials. These handbooks contain all the regulations, terms, definitions, encyclopedic information and data fundamental to every AMT toolbox. FAR-AMT and Aviation Dictionary also available as an app and an eBook!




Logbooks

ASA logbooks have been "The Standard" of the industry for over 55 years and comply with the FAA's recordkeeping requirements. Log training and educational requirements, work performed, experience, inspections, repairs and alterations, service bulletins, equipment and database updates, and more.



You've passed your written, now get ready for the Oral & Practical.



Oral & Practical Essentials

These books will prepare you for the certification process with typical projects and required skill levels, practical knowledge requirements in a question and answer format, and reference materials for further study.