## AN913 (MS20913) **PLUG SQUARE HEAD, PIPE THREAD**



**AN914 ELBOW. INTERNAL AND EXTERNAL** PIPE THREAD, 90°



**AN915 ELBOW, INTERNAL AND EXTERNAL** PIPE THREAD, 45°

Size No.			Pipe	Price Each		
Brass	Steel	Alum.	Thread	<b>Brass</b>	Steel	Alum.
1	1S	1D	1/8			
2	2S	2D	1/4			
3	3S	3D	3/8			
4	4S	4D	1/2			
6	65	6D	3//			

Size No.		Pipe	Price Each	
Brass Alum.		Thread	Brass	Alum.
1	1D	1/8		
2	2D	1/4		-
3	3D	3/8		
4	4D	1/2		

Size No.		Pipe Thread	Price		
Brass	Alum.	Thread	Brass	Alum.	
1	1D	1/8			
2	2D	1/4			
3	3D	3/8			
6	6D	3/4			

New Surplus AN915-6D ...... P/N 04-02233.....-



Size No.

## **AN916 ELBOW, INTERNAL PIPE** THREAD, 90°

Price



Brass Alum.

**AN917** TEE, INTERNAL, **PIPE THREAD** 

Brass

Price

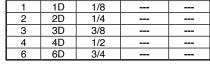
Alum.



## **AN919** REDUCER, EXTERNAL **TH**READ

Brass	Alum.	Thread	Brass	Alum.	
1	1D	1/8			
2	2D	1/4			
3	3D	3/8			
4	4D	1/2			
6	6D	3/4			
New Surplus AN916-3 Brass P/N 04-03012					

Pipe

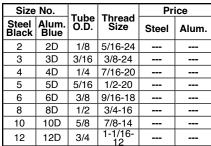


Thread





**AN924** NUT, FLARED TUBE, BULKHEAD AND UNIVERSAL FITTING





**AN929 CAP, FLARED TUBE FITTING** 

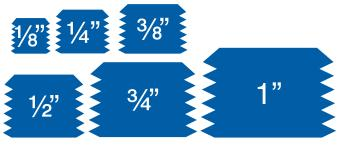
Size No.	Tube O.D.	Thread Size	Price
2	1/8	5/16-24	
3	3/16	3/8-24	
4	1/4	7/16-20	
5	5/16	1/2-20	
6	3/8	9/16-18	
8	1/2	3/4-16	
10	5/8	7/8-14	
12	3/4	1-1/16-12	
16	1	1-5/16-12	

-8	-6 -4	-3
-16	-12	-10

		i e	
AN Size	Metal Tube O.D.	Thread Size	
2	1/8	5/16-24 SAE	
3	3/16	3/8-24 SAE	
4	1/4	7/16-20 SAE	
5	5/16	1/2-20 SAE	
6	3/8	9/16-18 SAE	
8	1/2	3/4-16 SAE	
10	5/8	7/8-14 SAE	
12	3/4	1-1/16-12 SAE	
16	1"	1-5/16-12 SAE	

## **NPT FITTING SIZES**

Pipe Thread Size	Threads per inch	Theoretical I.D. of Fitting	Closest AN Fitting Size		Actual Diameter
1/16"	27	1/16"			
1/8"	27	1/8"	4	1/8"	.405
1/4"	18	1/4"	6	1/4"	.540
3/8"	18	3/8"	8	3/8"	.675
1/2"	14	1/2"	10	1/2"	.840
3/4"	14	3/4"	12		
1"	11.5	1"	16		
1-1/4"	11.5	1-1/4"	20		
1-1/2"	11.5	1-1/2"	24		
2"	11.5	2"			



DIAGRAMS MAY NOT BE ACCURATE AND SHOULD NOT BE USED FOR EXACT SIZING. FOR REFERENCE ONLY