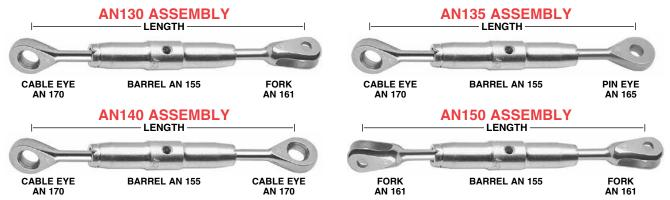
TURNBUCKLES COMPLETE ASSEMBLIES

Complete turnbuckle assemblies consist of a brass barrel and two steel ends, one with right-hand thread and the other with left-hand thread. Order by proper AN number and add dash number and a letter to indicate length and strength required.



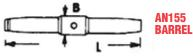
AN 146 Assembly consists of 1 - AN 155 barrel, 1-AN161 Fork and 1 MS21260 Turnbuckle End.

Complete turnbuckle assemblies consist of a brass barrel and two steel ends, one with right-hand thread and the other with left-hand thread. Order by proper AN number and add dash number and a letter to indicate length and strength required.

Part No.	Length	Strength (Pounds)	Price
AN130-8S	4-1/2	800	
AN130-16S	4-1/2	1600	
AN130-16L	8	1600	
AN130-22S	4-17/32	2200	
AN130-32S	4-19/32	3200	
AN130-32L	8-7/64	3600	
AN130-46S	4-21/32	4600	
AN130-46L	8-5/32	4600	
AN130-61L	8-9/32	6100	
AN135-8S	4-1/2	800	
AN135-16S	4-1/2	1600	
AN135-16L	8	1600	
AN135-22S	4-17/32	2200	

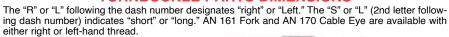
Part No.	Length	Strength (Pounds)	Price	
AN135-32S	4-19/32	3200	-	
AN135-32L	8-7/64	3200	I	
AN135-46S	4-21/32	4600	I	
AN135-46L	8-5/32	4600		
AN135-61L	8-9/32	6100	-	
AN140-8S	4-1/2	800		
AN140-16S	4-1/2	1600	I	
AN140-16L	8	1600	I	
AN140-22S	4-1/2	2200	I	
AN140-22L	8	2200	I	
AN140-32S	4-1/2	3200		
AN140-32L	8	3200	-	
AN140-46S	4-1/2	4600		

		Part No. Length		Strength (Pounds)	Price
		AN140-46L	8	4600	
		AN140-61L	8	6100	
	Ш	AN150-8S	4-1/2	800	
		AN150-16S	4-1/2	1600	
		AN150-16L	8	1600	
		AN150-22S	4-17/32	2200	
		AN150-22L	8-1/32	2200	
		AN150-32S	4-19/32	3200	
		AN150-32L	8-7/64	3200	
		AN150-46S	4-21/32	4600	
]		AN150-46L	8-5/32	4600	
]		AN150-61L	8-9/32	6100	
1		AN150-80L	8-5/16	8000	



AN161

FORK







TURNBUCKLE PARTS DIMENSIONS

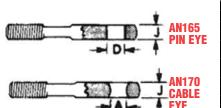
AN155 **BARREL**



AN170 **CABLE EYE**



AN165 PIN EYE



Dash	Thread	AN 155	<u>Barrel</u>	AN 16	<u>1 Fork</u>	AN 165	Pin Eye	AN170 C	able Eye
No.	Size	"L"	"B"	"G"	"D"	"J"	"D"	"J"	"A"
-8S	6-40	2-1/4	.250	.109	.188	.125	.188	.125	.188
-16S	10-32	2-1/4	.344	.156	.188	.1625	.188	.188	.219
-16L	10-32	4	.344	.156	.188	.1625	.188	.188	.219
-22S	1/4-28	1		.187	.188	.188	.188	.188	.219
-22L	1/4-28			.187	.188	.188	.188	.188	.219
-32S	1/4-28	2-1/4	.438	.218	.250	.219	.250	.219	.281
-32L	1/4-28	4	.438	.218	.250	.219	.250	.219	.281
-46S	5/16-24	2-1/4	.500	.250	.313	.281	.313	.281	.313
-46L	5/16-24	4	.500	.250	.313	.281	.313	.281	.313
-61L	3/8-24			.270	.375	.281	.375	.281	.344
-80L	3/8-24	4	.625	.312	.375	.328	.375	.328	.375

TURNBUCKLE PARTS PRICES

AN155 Dash No.	Barrel Price Each	TURNBUCKLE ENDS				
		Dash No.	Price Each			
			AN 161	AN 165	AN 170	
-8S		-8RS				
-8S		-8LS				
-16S		-16RS				
-16S		-16LS				
-16L		-16RL				
-16L		16LL				
		-22RS				
		-22LS				
		-22RL				
		-22LL				

ANITE	Barrel Price Each	TURNBUCKLE ENDS				
AN155 Dash No.		Dash	Price Each			
		No.	AN 161	AN 165	AN 170	
-32S		-32RS				
		-32LS				
-32L		-32RL				
		-32LL				
-46S		-46RS				
		-46LS				
-46L		-46RL				
		-46LL				
-61L	Use	-61RL				
6.95	-80L	-61LL				
-80L		-80RL				
		-80LL				